Article



Journal of Health Psychology I-16 © The Author(s) 2020 Article reuse guidelines: sagepub.com/journals-permissions DOI: 10.1177/1359105320909856 journals.sagepub.com/home/hpq



Taking charge: Characterizing the rapid development of self-regulation through intensive training

Alissa J Mrazek (), Michael D Mrazek, Andrew Maul, Kaita L Mrazek and Jonathan W Schooler

Abstract

Self-regulation is widely considered as a relatively stable trait, and the extent to which it can be improved through training is unknown. This randomized controlled investigation found dramatic and enduring increases in self-regulation among college students, as measured by experience sampling, nightly journaling, and questionnaires. Participants encountered stable levels of temptations throughout the intervention but became better at resisting them over time. Increases in self-regulation were accompanied by improvements across a diversity of additional outcomes like mood, stress, focus, mindfulness, emotional regulation, and life satisfaction. Collectively, this points to higher levels of plasticity in self-regulation and wellbeing than is widely assumed.

Keywords

behavior change, experience sampling, impulse control, plasticity, self-control, self-regulation

Self-regulation is often described as the ability to direct your attention, thoughts, and behavior in line with your goals. Perhaps unsurprisingly then, self-regulation predicts a wide range of positive outcomes like health, wealth, and happiness (De Ridder et al., 2012; Tangney et al., 2004). Yet self-regulation is not a single skill. Effective self-regulation requires that we set goals, get motivated, stay focused, resist temptations, form good habits, and monitor progress (Carver and Scheier, 1982, 1998; Zimmerman, 2000). Like interconnected gears, these skills must work together for us to achieve our aspirations.

Despite general agreement that self-regulation is highly predictive of important outcomes, there is still no scientific consensus regarding how much self-regulation can improve or how exactly those improvements unfold (Friese et al., 2017). Research has begun to reveal effective methods for enhancing specific skills that contribute to self-regulation (Anguera et al., 2013; Berkman et al., 2014; Duckworth et al., 2018; Galla and Duckworth, 2015; Gallant, 2016;

University of California, Santa Barbara, USA

Corresponding authors:

Alissa J Mrazek, Department of Psychological & Brain Sciences, University of California, Santa Barbara, Santa Barbara, CA 93106, USA. Email: alissa.mrazek@psych.ucsb.edu

Michael D Mrazek, Department of Psychological & Brain Sciences, University of California, Santa Barbara, Santa Barbara, CA 93106, USA. Email: mrazek@ucsb.edu Gollwitzer, 1999; Latham and Locke, 1991; Milyavskaya et al., 2015; Mrazek et al., 2018). For example, individuals can proactively form healthy habits by deliberately specifying the cue, action, and reward that underlie habitual behavior (Wood and Neal, 2016). In addition, individuals can strengthen their goal pursuit by setting clearly defined directions for action, otherwise known as implementation intentions (Oettingen and Gollwitzer, 2018). Collectively, this research demonstrates the malleability of specific selfregulatory skills.

However, self-regulation-which depends on many intersecting skills-is still widely considered as a relatively stable dimension of an individual's personality (Hampson et al., 2016). Arguably, current scientific understanding may significantly underestimate how much an individual's overall self-regulation can improve. This misappraisal stems from the central logic of experimental design, which is to isolate the effect of a targeted manipulation through either control or randomization of all other factors. This approach has indisputable value in establishing casual relationships between individual variables, but it also neglects how multiple influences may combine to have greater effects than when they are studied in isolation (Mrazek et al., 2016). In the present investigation, we created a multifaceted 6-week intervention intended to enhance numerous skills relevant to self-regulation. By targeting the entire set of interconnected gears, we aimed to better characterize the extent to which self-regulation can improve.

Although critical at any age, self-regulation may be particularly important for young adults because this stage of life is often characterized by rapid change and increased independence. Considerable research indicates that self-regulatory skills, such as impulse control and emotion regulation, assist in navigating the challenges of young adulthood. For example, research has shown that college students with high levels of impulse control tend to struggle less with binge drinking and eating (Rush et al., 2009). In addition, studies show that young adults with greater emotional regulation tend to be less prone to test anxiety (Davis et al., 2008). Given the importance of promoting self-regulation among young adults, the present investigation assessed the impact of intensive training of self-regulatory skills among college students.

Self-regulation is associated with a tremendous variety of positive outcomes (Baumeister and Tierney, 2011), so training self-regulatory skills could be one of the most efficient ways to elicit a wide variety of other benefits. Accordingly, we also measured a variety of additional variables—ranging from conscientiousness to life satisfaction—to better understand the changes that could transpire as a consequence of an intervention targeting the development of self-regulation.

By providing extended training over a 6-week period, we were able to investigate how such improvements unfold over time. We specifically examined the role of impulse control, which involves resisting temptations.1 Previous research shows that individuals who score high on trait measures of self-regulation actually resist fewer temptations in daily life, perhaps because they develop healthy habits that reduce their exposure to temptations (De Ridder et al., 2012; Hofmann et al., 2012). This finding suggests that individuals can learn to avoid temptation, but little is known about the path to achieving this level of self-regulation. Accordingly, we examined the frequency and intensity of temptations throughout 6 weeks of intensive self-regulation training. Using experience sampling during daily life, we aimed to characterize patterns of impulse control in real time and in natural settings. Based on our prior work (Mrazek et al., 2019), we predicted that participants would continue to encounter temptations but would become more skilled in resisting them.

Materials and methods

Overview of methods

Prior research using a similarly intensive intervention has found numerous outcomes with large effect sizes (Mrazek et al., 2016). Yet given the lack of precedent for estimating the effect size for many of the present investigation's outcomes, we aimed to power the study to be able to detect a medium effect size. An estimated total sample size of 38 was needed to detect a between-group interaction from pretest to posttest for a medium effect size (d=0.5) on a single outcome variable with 90 percent power, two-tailed p < 0.05, two assessment points, and 0.58 average test-retest measure reliability drawn from the previous training study (computed with G*Power software) (Mrazek et al., 2016).

A total of 41 college undergraduates (20 male and 21 female; mean age: 20.98 with standard deviation (SD): 2.14) from a public university were recruited to participate in what was described as an intensive training program focused on self-regulation, mindfulness, and health. Recruitment flyers and emails were distributed across the college campus, and all eligible volunteers were included in the sample. The intervention (N=21) and waitlist control (N=20) conditions were balanced for age, gender, and college GPA using covariate adaptive randomization. Inclusion criteria were (1) availability for all training and testing sessions, (2) a capacity to engage in physical exercise, and (3) no contraindications for functional magnetic resonance imaging (fMRI) scanning.² All applicants who met these criteria were included in the study. Recruitment ended when the target sample size was reached. One participant from the intervention condition dropped out after the first day of training for personal reasons, and the remaining 40 participants completed testing before and after the 6-week intervention. The 20 participants from the intervention condition returned for follow-up testing an additional 6 weeks later. With minor exceptions for temporary illness, all participants attended every session of the intervention.

All participants completed nightly journals and experience sampling throughout a 2-week baseline period and the 6-week training period. Experience sampling allows for assessment of how behavior unfolds over time while minimizing retrospection biases (Dohle and Hofmann, 2018). Participants also completed a series of validated self-report instruments in the laboratory at pretest, posttest, and 6-week follow-up. The program was offered cost-free, and participants received US\$75 for completing the research assessments. To encourage engagement with the experience sampling, participants were informed that they would receive an additional 10 cents for each experience sampling ping they completed for a total of up to US\$15. At the end of the study, all participants received the full US\$15 bonus regardless of completion rate.

This research and consent procedure was approved by the University of California Santa Barbara's Human Subject's Committee. Informed written consent was obtained from each participant at the beginning of the study.

Intervention

The objective of the intervention was to provide participants with the knowledge, skills, and experiences that would allow them to more consistently act in ways that would promote their overall wellbeing. The intervention convened for 5.5 hours each weekday (10:00 a.m.-12:30 p.m. and 1:30-4:30 p.m.) over a period of 6 weeks. Each day, the group of 20 participants experienced a variety of lectures, discussions, and activities pertinent to self-regulation led by two instructors. The topics that were covered were curated from the scientific literature on self-regulation and included growth mindsets, goal-setting, motivation, habits, time management, attentional control, emotional regulation, and healthy lifestyle factors like exercise, diet, and sleep. Participants learned strategies to enhance these self-regulatory skills. For example, participants were taught (1) ways of reinterpreting their challenges through cognitive reappraisal (McRae et al., 2012), (2) motivational strategies, such as evaluative conditioning, to associate impulse control with desired affective experiences (De Houwer et al., 2001; Levey and Martin, 1975), and (3) approaches to automatize goal pursuit through implementation intentions (Gollwitzer, 1999). The format of this curriculum was largely modeled off a previous intervention conducted by the instructors (Mrazek et al., 2016; Mooneyham et al., 2017). Participants also received guidance on

developing a regular exercise program and completed exercise sessions each day under the direction of a fitness instructor.

To support participants in directing their attention and thoughts in line with their goals, participants received detailed instruction on how to train attention and use it to relate more effectively to thoughts and emotions (Mrazek et al., 2017). Participants engaged in daily mindfulness practice, during which they practiced focusing attention on a single aspect of sensory experience (e.g. the physical sensations of breathing or walking).

Participants received numerous opportunities to engage in health-promoting behaviors during the intervention sessions, but they were also advised to apply what they were learning to their lives outside the program. Participants were encouraged to practice self-regulation by limiting alcohol intake to no more than one drink per day, refraining from recreational drug use, eating a diet of primarily whole foods, and sleeping 8-10 hours each night while keeping a regular sleep schedule. Participants kept a daily log of hours slept, alcohol and drug usage, workouts completed, and food consumed. These logs were reviewed by instructors and returned to participants each week with comments and suggestions for improvement. Twice during the intervention, each participant met privately with an instructor for 20 minutes to discuss personal challenges and opportunities. Following the 6-week intervention, participants received no additional instruction or support.

Waitlist control

An inevitable limitation of any investigation that utilizes an even slightly multifaceted intervention is the inability to definitively specify which aspects of the intervention produced the observed effects. Strictly controlled experiments with extremely well-matched active controls are therefore essential even though they must inevitably neglect the complex interactions that often underlie how changes occur in people's lives. Yet for the present research question of determining the extent to which

self-regulation can be improved using an intensive and multifaceted intervention, a waitlist control is the most appropriate choice. A waitlist control effectively addresses effects due to developmental maturation, repeated exposure to assessments, and self-selection of participants based on pre-existing characteristics. A waitlist condition therefore controls for only those factors that are unrelated to the intervention, providing an accurate estimate of the effect size of the intervention as a whole. Given that the motivation for this investigation was to explore how multiple influences combine to improve self-regulation, effects due to expectation of improvement or therapeutic alliancewhich are sometimes considered confounding effects-represent meaningful elements of the intervention. It would not only be impossible to create an active control condition precisely matched in participants' expectations of change or interaction with an effective teacher but doing so would misguidedly attempt to control for a meaningful element of the intervention and thereby bias the effect size estimate.

Experience sampling methodology

To assess daily self-regulation and impulse control, we utilized a mobile app called MetricWire to collect experience sampling methodology (ESM) data. Data collection began 2 weeks prior to the intervention and continued throughout the entire 6 weeks of training. During each of these 8 weeks, participants received alerts twice per day, 7 days a week, between 5:00 and 9:00 p.m. One alert was sent randomly within each of two windows: 5:00–7:00 p.m. and 7:00– 9:00 p.m. If the survey was not completed after 15 minutes, a reminder alert was sent. If no response was provided within 20 minutes, then no data were recorded.

Each ESM survey first asked the following three questions: (1) How are you feeling right now? (1=very bad to 10=very good); (2) Just now, was what you were doing good for you or bad for you in the long run? (very bad, bad, moderately bad, moderately good, good, very good); and (3) Just now, was what you were doing enjoyable in the moment? (very unenjoyable, unenjoyable, a little unenjoyable, a little enjoyable, enjoyable, very enjoyable). Questions 2 and 3 were counterbalanced in their presentation order. These variables will be referred to as momentary positive mood, momentary self-regulation, and momentary enjoyment, respectively.

Next, adapted from Hofmann et al. (2014), participants were asked: Within the last 30 minutes, did you at any point experience a desire or impulse to do something that would not be good for you? (Yes/no). If participants responded yes, they were then asked the following three questions: (1) How strong was the desire or impulse? (1=I hardly felt it at all to 10=it was irresistible); (2) Did you attempt to control the desire or impulse? (ves/no); and (3) Did you successfully control the desire or impulse? (yes/no). These four variables will be referred to as temptation presence, temptation intensity, control attempt, and control success, respectively. If participants answered no to experiencing a desire or impulse, they were asked four filler questions regarding their present experience. These four questions were included so that the response time would be approximately similar for participants, regardless of whether they said yes or no to experiencing a recent desire.

Nightly journals

To assess the overall daily experiences, we used MetricWire to administer nightly journals throughout the same 8-week period. Participants received an alert once per evening, 7 days a week at 9:15 p.m. Each nightly journal stayed active until 3:00 a.m. If the survey was not completed by this time, then no data were recorded.

Participants were asked eight questions each evening, and the questions were presented in a random order each night. All response options were on a scale from 1 to 10, and response anchors are included in Table 2. The questions included the following: (1) Overall, how wisely did you use your time? (2) Overall, how motivated did you feel? (3) Overall, how much energy did you have? (4) Overall, how stressed did you feel? (5) Overall, how happy did you feel? (6) Overall, how healthy did you feel? (7) Overall, how connected to other people did you feel? (8) Overall, to what extent did you experience a high level of demands that required your time or energy?

Self-report instruments

All the administered instruments included are widely used and have undergone prior validation. The order of instruments was randomized.

Self-regulation was assessed using the *Self-Control Scale* (Tangney et al., 2004). This 10-item measure (e.g. "People would say that I have very strong self-discipline") was assessed on a 1 (*not at all like me*) to 5 (*very much like me*) Likert-type scale. Although this scale includes some items specific to impulse control (e.g. "I am good at resisting temptation"), many of the items target a broader conceptualization of self-regulation (e.g. "I am able to work effectively toward long-term goals").

Life satisfaction was assessed using the *Satisfaction with Life Scale* (Diener et al., 1985). This 5-item measure (e.g. "In most ways my life is close to ideal") was measured on a 1 (*strongly disagree*) to 7 (*strongly agree*) Likert-type scale.

Grit was measured using the *Grit Questionnaire* (Duckworth et al., 2007). This 12-item measure (e.g. "I have overcome setbacks to conquer an important challenge") was assessed on a 1 (*not at all like me*) to 5 (*very much like me*) Likert-type scale.

Lay theories of willpower were assessed using the *Lay Theories of Willpower Questionnaire* (Job et al., 2010). This eight-item measure (e.g. "After a strenuous mental activity, you feel energized for further challenging activities") was assessed on a 1 (*strongly disagree*) to 6 (*strongly agree*) Likert-type scale.

Lay theories regarding intelligence were measured using the *Lay Theories of Intelligence Scale* (Hong et al., 1995). These eight items (e.g. "You can always substantially change how intelligent you are") were measured on a 1 (*strongly disagree*) to 6 (*strongly agree*) Likerttype scale. Emotion regulation, as indexed by the use of cognitive reappraisal, was measured using the *Emotion Regulation Questionnaire* (Gross and John, 2003). The five items of the cognitive reappraisal subscale (e.g. "I control my emotions by changing the way I think about the situation I'm in") were measured on a 1 (*strongly disagree*) to 7 (*strongly agree*) Likert-type scale.

Mood was assessed using the *Positive and Negative Affect Schedule* (Watson et al., 1988). The questionnaire consists of two scales measuring positive and negative affect. Participants were presented with words representing either positive or negative moods and asked to rate to what extent they felt a certain way over the last 2 weeks. This 10-item measure was assessed on a 1 (*not at all*) to 5 (*very much*) Likert-type scale.

Stress was measured with the *Perceived Stress Scale* (Cohen et al., 1983). This four-item measure (e.g. "How often have you felt that you were unable to control the important things in your life?") was assessed on a 1 (*never*) to 5 (*very often*) Likert-type scale.

Mind-wandering was assessed with the *Mind-Wandering Questionnaire* (Mrazek et al., 2013). This 5-item scale (e.g. "While reading, I find I haven't been thinking about the text and must therefore read it again") was assessed on a 1 (*almost never*) to 6 (*almost always*) Likert-type scale.

Mindfulness as non-distraction was assessed with the *Mindful Attention and Awareness Scale* (Brown and Ryan, 2003). This 5-item measure (e.g. "I find myself preoccupied with the future or the past"; reverse scored) was assessed on a 1 (*almost never*) to 6 (*almost always*) Likert-type scale. This questionnaire measures attention to what is occurring in one's present experience.

Mindfulness as non-judging of inner experience was assessed using the non-judgment subscale of the *Five Facet Mindfulness Scale* (Baer et al., 2006). This non-judgment subscale included 8 items (e.g. "I make judgments about whether my thoughts are good or bad"; reverse scored) on a 1 (*never or very rarely true*) to 5 (*very often of always true*) Likert-type scale.

The Big Five personality dimensions of conscientiousness, openness, agreeableness, extraversion, and emotional stability were measured using the *Personality Inventory* (Gosling et al., 2003). This 10-item measure (e.g. "I am dependable") was assessed on a 1 (*strongly disagree*) to 7 (*strongly agree*) Likert-type scale.

Finally, a single, non-validated item was used to measure beliefs in freewill, "To what extent do you agree with the following statement: I have free will" on a scale of 0 (no agreement) to 100 (total agreement).

General analytic approach

Data from validated self-report instruments were analyzed using mixed-model analysis of variance (ANOVA) with condition as a between-subjects factor and time as a withinsubjects factor. Follow-up paired *t*-tests were performed on pretest and posttest scores within each condition to interpret any significant interaction between condition and time. To assess persistence of effects after the training was complete, paired sample *t*-tests compared scores from pre-test and the 6-week follow-up among the intervention participants.

To assess changes in experience sampling and nightly journals throughout the intervention, we divided data into four quarters. Q1 corresponded to the 2 weeks before the intervention began and is also referred to as the baseline. Q2 was the first 2 weeks of the intervention, Q3 was weeks 3–4, and Q4 was weeks 5–6.

Because experience sampling data are nested (observations within persons), all analyses except descriptive raw data calculations on response rates—were conducted using multilevel models to account for within-person dependence in observations. Dependent variables were left in their original metrics. Because *temptation presence, control attempt*, and *control success* were binary variables, logistic multilevel regression analysis was applied.

Results

Baseline equivalence of conditions

One-way ANOVAs showed that only two dependent variables were significantly different from one another in the treatment versus waitlist control conditions (p > 0.05): the *Mindful Attention Awareness Scale*, F(1, 37)=4.51, p=0.04, and temptation presence during daily life, F(1, 37)=4.08, p=0.05. Participants in the treatment condition reported being less mindful and experiencing fewer temptations at baseline. Due to failure of random assignment on these two variables, we ran all analyses controlling for pretest MAAS and baseline temptation presence and confirmed that no findings changed in their statistical significance. We therefore report results from analyses not including these covariates.

Descriptive statistics

One participant in the waitlist control condition failed to complete the experience sampling and nightly journals. The average experience sampling response rate was 60.3 percent (SD=21.14). Participants across both the treatment condition (M=71.5 pings, SD=16.79) and the control condition (M=63.42 pings, SD=24.22) responded to a similar number of pings, F(1, 37)=1.40, p=0.24. The average nightly journal response rate was 81.5 percent (SD=8.54), and participants in the treatment condition (M=48.05 pings, SD=4.99) responded to marginally more nightly journals than those in the control condition (M=43.05, SD=10.53), F(1, 37)=3.46, p=0.07.

The malleability of self-regulation

Relative to the waitlist control, the intervention elicited large increases in trait self-regulation from pretest to posttest, F(1, 38)=19.07, p<0.001, d=1.41 (Table 1).

Momentary self-regulation, as measured by experience sampling, increased substantially as well (Figure 1). The increase in momentary selfregulation emerged over time, first becoming statistically significantly higher than baseline during the third and fourth weeks of the training. This time-course is consistent with the notion that self-regulation is a skill that requires time and practice to develop. Although daily practice of self-regulation may seem like it would be aversive, results revealed simultaneous increases in momentary enjoyment over the 6 weeks (Figure 1). A mediational analysis provided evidence consistent with the hypothesized model that improvements in *momentary self-regulation* would partially explain improvements in trait self-regulation (Figure 2). For this mediational analysis, nested observations were collapsed within each participant to create a subject-level summary variable of momentary self-regulation. This significant indirect effect also suggests that improvements in trait-level self-regulation may emerge as a product of daily practice.

The intervention elicited improvements in trait self-regulation that persisted to the 6-week follow-up despite no continued instruction or support (Table 3). Specifically, participants showed no decline in their trait self-regulation from post-test to 6-week follow-up, F(1, 19)=0.58, p=0.46. Relative to their initial baseline, participants showed dramatic improvements in trait self-regulation at the 6-week follow-up with a Cohen's *d* effect size of 1.52.

The relationship between selfregulation and impulse control

Participants in both conditions experienced a similar frequency of temptations over time, and these temptations did not differ in their intensity across conditions (Table 2). This suggests that cultivating self-regulation does not necessarily reduce the number of temptations one experiences nor how challenging these temptations will feel, at least during the period of time in which self-regulation is being trained. Yet over the course of training, participants in the intervention condition began attempting to resist temptations more frequently and became more successful at doing so (Figure 3).

Changes in additional outcome measures

Participants experienced dramatic improvements across a broad set of meaningful outcomes in just 6 weeks (Figure 4; Table 1). Relative to the control condition, those in the treatment condition reported being happier, healthier, more energetic, more motivated, less stressed, and more connected to others via the nightly journals (Table 2).

נמזוב ו- ובמווא מות אימותמות הכאומנותוא (ארא) והו לו ברבאר מוות להסגרבאר אבוו בלהו ביוואר מווובווא		in level	י מוות החסר	ירבאר אבוו בן	יסור וווזרו מווובוורזי					
Measure	Intervention				Waitlist control	rol			ANOVA	A
	Pretest	Posttest	Paire	Paired <i>t</i> -test	Pretest	Posttest	Paired t-test	t-test		
	M (SD)	M (SD)	t	Þ	M (SD)	(DS) W	t	þ	ш	þ
Positive mood	15.50 (2.98)	22.20 (2.61)	8.84	<0.001	16.79 (3.23)	16.95 (3.05)	0.29	0.78	39.6	<0.001
Theories of willpower	3.17 (0.79)	4.84 (0.80)	7.93	<0.001	3.36 (0.82)	3.26 (0.76)	I.08	0.29	25.72	<0.001
Trait self-regulation	2.78 (0.63)	3.82 (0.74)	5.19	<0.001	2.88 (0.67)	2.93 (0.72)	0.33	0.75	11.98	<0.001
Mind-wandering	4.33 (0.93)	2.67 (0.91)	6.57	<0.001	3.96 (1.16)	3.71 (1.16)	1.26	0.22	9.56	<0.001
Conscientiousness	4.63 (1.17)	5.88 (1.07)	3.64	0.002	4.84 (1.47)	4.53 (1.31)	1.42	0.17	11.77	<0.001
Life satisfaction	4.19 (1.56)	5.79 (0.99)	4.72	<0.001	4.43 (1.41)	4.43 (1.28)	0.37	0.72	6.24	0.003
Stress	2.88 (0.58)	1.68 (0.74)	5.75	<0.001	2.90 (0.68)	2.72 (0.65)	2.02	0.06	17.38	<0.001
Non-distraction	3.26 (0.77)	4.46 (0.88)	6.31	<0.001	3.77 (0.94)	3.66 (0.90)	0.53	0.61	14.75	<0.001
Emotional stability	3.88 (1.42)	5.28 (1.53)	4.12	0.001	4.38 (1.59)	4.06 (1.44)	0.92	0.37	8.13	0.001
Emotion reappraisal	4.79 (1.19)	5.91 (0.88)	3.41	0.003	4.56 (0.79)	4.65 (1.20)	0.69	0.50	3.72	0.03
Grit	3.12 (0.63)	3.63 (0.61)	3.62	0.002	2.95 (0.60)	2.97 (0.60)	0.16	0.87	4.84	0.01
Negative mood	13.80 (3.79)	9.60 (4.10)	3.85	<0.001	12.75 (4.78)	12.10 (4.58)	1.12	0.28	8.23	0.007
Non-judging	3.01 (0.85)	3.86 (1.08)	3.62	0.002	3.05 (0.95)	3.10 (0.99)	1.42	0.17	4.30	0.02
Theories of intelligence	4.59 (1.36)	5.31 (0.87)	3.96	0.001	4.40 (0.96)	4.27 (1.14)	0.93	0.36	5.58	0.006
Belief in freewill	68.90 (23.66)	85.42 (20.04)	4.58	<0.001	60.88 (27.78)	59.88 (28.46)	0.06	0.95	5.17	0.008
Openness	5.63 (1.28)	6.50 (0.63)	2.85	0.01	5.38 (1.07)	5.47 (1.53)	00 [.] I	0.33	2.77	0.07
Agreeableness	4.35 (1.44)	5.15 (1.37)	2.29	0.03	4.69 (1.09)	4.84 (1.23)	0.95	0.36	I.34	0.26
Extraversion	4.58 (1.48)	5.10 (0.85)	I.52	0.15	4.00 (1.21)	3.94 (1.57)	0.43	0.67	2.03	0.14
ANOVA: analysis of variance.	نە									

Table 1. Means and standard deviations (SDs) for pretest and posttest self-report instruments.

ANOVA: analysis of variance. F and p values are computed from a mixed-model ANOVA with condition and time as factors. Corresponding effect sizes are displayed in Figure 4.

	Baseline	Q2	ő	Q4	Baseline	Q2	ő	Q4	Baseline	Baseline to Q2	Baseline	Baseline to Q3	Baseline to	ne to Q4	
	M (SD)	M (SD)	M (SD)	M (SD)	M (SD)	M (SD)	M (SD)	M (SD)	В	þ	В	þ	В	d	
ESM questions															
How are you feeling right now?	6.78	7.54	7.30	7.67	6.77	6.77	6.68	6.76	0.73	<0.001***	0.54	0.003**	0.85	<0.001***	0.45
(I-very bad to 10-very good)	(2.03)	(1.86)	(2.00)	(1.93)	(1.77)	(1.65)	(1.74)	(1.58)							
Within the last 30 minutes, did you	0.23	0.18	0.15	0.17	0.14	0.07	0.09	0.08	0.25	0.48	-0.03	0.37	-0.12	0.66	0.04
at any point experience a desire or	(0.42)	(0.38)	(0.36)	(0.38)	(0.35)	(0.26)	(0.29)	(0.28)							
impulse to do something that would															
		C F			00			F		č	10.0	000		07.0	-
How strong was the desire or impulse? (1 = 1 hardly felt it at all to 10 = it was	6.84 (2.01)	6.79 (193)	/.33 (173)	/1.76)	5.98 (7.17)	00.7	6.24 (7 44)	///.5	-0.44	0.4	-0.0-	0.92	0.37	0.48	0.18
irresistible)	()	(2)	()	()			i.	(
Nightly journal questions															
Overall, how wisely did you use your	5.77	7.08	6.81	6.87	6.00	6.19	6.28	6.39	1.08	<0.001***	0.72	0.004**	0.65	0.01**	0.29
time? $(1 = not at all wisely to 10 = very$	(2.39)	(2.01)	(1.90)	(2.00)	(2.06)	(1.92)	(1.84)	(1.74)							
wisely)															
Overall, how motivated did you feel?	5.50	6.97	6.42	6.75	5.41	5.82	5.95	5.58	I.03	<0.001***	0.41	0.09	1.10	<0.001***	0.52
(1 = not at all to 10 = very motivated)	(2.28)	(2.00)	(2.08)	(2.02)	(1.96)	(1.81)	(1.72)	(16.1)							
Overall, how much energy did you	5.50	6.68	6.37	6.62	5.51	5.80	5.62	5.81	0.84	<0.001***	0.74	0.002**	0.78	0.001***	0.39
have? (1 = very low energy to 10 = very	(2.16)	(1.90)	(2.21)	(2.00)	(1.82)	(1.78)	(1.74)	(1.68)							
high energy)															
Overall, how stressed did you feel?	4.64	3.99	4.06	3.70	3.80	4.06	4.12	3.99	-0.92	<0.001***	-0.92	<0.001***	-1.17	<0.001***	0.48
(1 = not at all stressed to 10 = very	(2.67)	(2.01)	(2.15)	(2.02)	(2.05)	(2.01)	(1.96)	(1.93)							
stressed)															
Overall, how happy did you feel?	6.64	7.51	7.38	7.54	6.75	7.02	6.68	6.99	0.57	0.01**	0.78	0.001***	0.66	0.005**	0.31
(1 = not at all happy to 10 = very happy)	(2.26)	(1.78)	(2.02)	(1.86)	(1.94)	(1.74)	(1.88)	(1.72)							
Overall, how healthy did you feel?	5.33	7.10	6.67	7.05	5.68	6.00	5.84	5.92	I.40	<0.001***	1.19	<0.001***	I.46	<0.001***	0.69
(1 = not at all healthy to 10 = very healthy)	(2.30)	(1.82)	(16.1)	(1.86)	(16.1)	(1.63)	(1.75)	(1.82)							
Overall, how connected to other	6.34	7.46	7.38	7.49	6.66	6.75	6.57	6.73	1.05	<0.001***	1.17	<0.001***	1.12	<0.001***	1.12
people did you feel? (I = <i>not at all</i>	(2.59)	(2.02)	(2.08)	(2.14)	(2.30)	(1.99)	(1.95)	(2.04)							
connected to 10=very connected)															
Overall, to what extent did you	4.86	5.16	4.97	4.93	4.40	4.48	4.51	4.46	0.12	0.63	-0.16	0.54	-0.14	0.61	0.06
experience a high level of demands that	(2.57)	(2.29)	(2.17)	(2.43)	(2.08)	(1.99)	(1.93)	(1.86)							
required your time or energy? (I = very															
low demands to 10=very high demands)															

Table 2. Means, standard deviations (SDs), and interaction effects for ESM and Nightly Journal Measures.

Means and SDs are presented in raw metrics. Inferential statistics are presented in standardized metrics. The condition X time interactions reflect the results of several mixed-model ANOVAs with condition as a between-subjects factor and time as a within-subjects factor. Cohen's d effect sizes are reported for the baseline to Q4 interactions. **p < 0.01; ***p < 0.001.

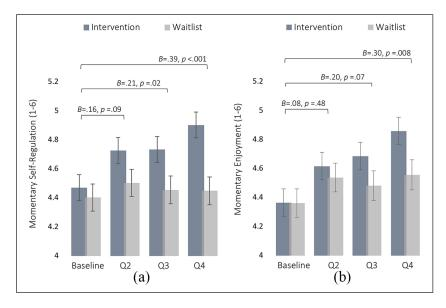


Figure 1. Doing more things that are good for you in the long run (and enjoying them too). Experience sampling data for *momentary self-regulation* and *momentary enjoyment* across the four time periods. (1) Average rating of whether participants were "doing something good or bad for them in the long run"—a measure of *momentary self-regulation*. (2) Participants' average enjoyment of what they were doing—a measure of *momentary enjoyment*. For both panels, betas and *p* values represent the interaction between time and condition from baseline to the designated point in time (Quarters 2, 3, and 4). Error bars represent ± 1 SE.

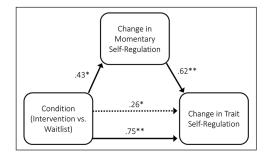


Figure 2. Self-regulation during daily life mediates changes in trait self-regulation. The effect of condition on changes in trait self-regulation was partially mediated by changes in momentary self-regulation. CI = (0.08, 0.60). Standardized betas reported. Change scores represent responses from the first 2 weeks of baseline (Q1) subtracted from the last 2 weeks of post-testing (Q4). Change in momentary self-regulation is a subject-level summary statistic that averages across nested observations. Bootstrapping with 5000 resamples was used to calculate a 95 percent confidence interval around the indirect effect. *<0.05, **<0.01.

Even certain aspects of personality that have long been considered relatively stable traits—including conscientiousness and emotional stability—significantly increased as a consequence of the intervention. These widespread improvements were accompanied by an increased appreciation among participants of their capacity to change; specifically, the intervention elicited adaptive mindsets with respect to intelligence and willpower.

With the exception of increased belief in freewill—which exhibited a medium effect size (d=0.63)—all improvements were of large to very large effect size. All of these improvements persisted to the 6-week follow-up (Table 3). Some outcomes continued improving even after the intervention ended despite no additional instruction or support. This continued improvement from posttest to the 6-week follow-up was the case for mindfulness (non-judging) (t=-3.92, p<0.001,d=0.76), grit (t=2.08, p=0.05, d=0.27), and emotional regulation (t=2.36, p=0.03, d=0.43).

Measure	Mean difference	SD of mean difference	Paired-t t value	Paired- <i>t þ</i> values	Cohen's d
Life satisfaction	-1.19	1.73	-2.75	0.02*	0.93
Trait self-regulation	-0.99	0.65	-6.09	<0.001***	1.52
Grit	-0.64	0.50	-5.13	<0.001***	1.01
Lay theories of willpower	-1.72	1.02	-6.75	<0.001***	2.10
Belief in freewill	-19.56	26.23	-2.98	0.01**	0.88
Lay theories of intelligence	-0.96	0.75	-5.13	<0.001***	0.78
Mind-wandering	1.38	1.15	4.80	<0.001***	1.55
Mindfulness (non-distraction)	-0.89	0.76	-4.68	<0.001***	1.23
Mindfulness (non-judging)	-1.20	0.80	-5.94	<0.001***	1.65
Emotion regulation	-1.28	1.18	-4.34	<0.001***	1.30
Perceived stress	1.31	0.70	7.46	<0.001***	2.20
Positive mood	-5.50	3.46	-6.35	<0.001***	2.14
Negative mood	4.44	3.44	5.15	<0.001***	1.29
Conscientiousness	-1.28	1.17	-4.39	<0.001***	1.11
Emotional stability	-1.19	1.41	-3.36	0.004**	0.84
Extraversion	-0.81	0.79	-4.10	<0.001***	0.61
Agreeableness	-0.84	1.19	-2.83	0.01**	0.62
Openness to new experiences	-0.72	0.58	-4.99	<0.001***	0.66

Table 3. Persistence effects for self-report instruments.

To allow for direct comparison with Figure 4, effect sizes were calculated as the mean difference between the 6-week follow-up and pretest measures divided by the pooled standard error from pretest and posttest. *p < 0.05; **p < 0.01; ***p < 0.001.

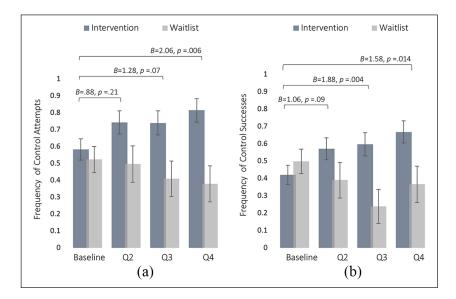


Figure 3. Increased attempts and success at resisting temptations during daily life. Experience sampling data for impulse control attempts and impulse control successes across the four time periods. (1) Control attempts to resist a temptation that was present within the last 30 minutes. (2) Control successes in resisting a temptation within the last 30 minutes. For both panels, betas and *p* values represent the interaction between time and condition from baseline to the designated point in time during the intervention (Quarters 2, 3, and 4). Error bars represent ± 1 SE.

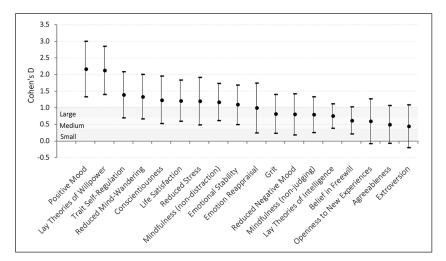


Figure 4. Effect sizes of improvements observed in the intervention condition compared to the waitlist control condition. Effect sizes for each dependent measure were calculated by computing the difference in change from pretest to posttest for the intervention relative to the waitlist control and dividing by the pooled standard error across testing sessions. Error bars represent 95 percent confidence intervals. Shaded sections demarcate traditional effect size descriptions. Variables are organized by the largest to the smallest effect size.

General discussion

High levels of self-regulation seem to hold the promise of a better life, yet most people struggle to consistently align their attention, thoughts, and behavior with their long-term goals (Baumeister and Tierney, 2011). This struggle is accompanied by a prevalent belief that self-regulation is a stable ability across the lifespan. After all, how well someone resists temptations as a child predicts many of their outcomes later in life, implying that one's level of self-regulation is to some extent a stable trait (Shoda et al., 1990; Watts et al., 2018). Yet the present research shows that an individual's level of self-regulation can improve dramatically in just 6 weeks and be accompanied by wide-ranging improvements in personal capacities and quality of life. These changes included not only improvements in emotional regulation, stress, mood, and life satisfaction, but also increases in conscientious and emotional stability-two dimensions of the Five Factor model of personality that are considered relatively stable characteristics of an individual (Digman, 1990).

In the present research, experience sampling characterized changes in momentary use of self-regulation throughout the intervention. More frequent use of momentary self-regulation partially mediated the increase in trait self-regulation that emerged across the 6 weeks. This mediational effect supports the training hypothesis of the strength model, which suggests that repeated use of self-regulation strengthens one's underlying self-regulatory capacity much like how a muscle is strengthened with training (Baumeister et al., 2007).

Over the course of the intervention, participants reported finding greater enjoyment in the things they did. In nightly journals, participants reported using their time more wisely while also feeling happier. The juxtaposition of higher selfregulation and higher enjoyment is notable given that (1) self-regulation often involves foregoing pleasure for the promise of long-term benefit and (2) the effortful nature of self-regulation is often experienced as somewhat aversive (Baumeister and Heatherton, 1996). Yet at least in the context of this intervention, the process of cultivating self-regulation was accompanied by greater enjoyment and improved affect. Participants also began viewing the use of willpower as something that was energizing rather than fatiguing, and they reported higher levels of energy in the nightly journals.

Prior correlational work shows that individuals with high levels of self-regulation experience fewer temptations (Hofmann et al., 2012). Our findings help contextualize this work by revealing that during 6 weeks of intensive self-regulation training, there was no decrease in the frequency or intensity of temptations. Instead, we observed an increase in how often individuals attempted to resist temptations (e.g. refraining from eating unhealthy foods, abstaining from drinking alcohol, down-regulating a negative emotional reaction) and how frequently they were successful in doing so. These increases emerged over time throughout the intervention, consistent with the interpretation that participants were developing the selfregulatory skill of impulse control through repeated practice.

Improvements in self-regulation and other outcomes persisted to a 6-week follow-up, and some outcomes continued to improve during that time despite no additional instruction or support. Speculatively, this continued improvement may have unfolded in part because participants had self-regulatory skills that allowed them to continue engaging in skillful behaviors. However, this longitudinal assessment had no control group to which it could be compared because the waitlist control had received the intervention by this time. Future research should consider spacing out the delivery of the intervention to the experimental and waitlist groups so that the stability of these changes can be assessed in a more rigorous manner.

In addition, the generalizability of these findings to other populations is limited. This study included a highly intensive intervention that presumably appeals to a self-selecting demographic. Although the waitlist control design ensured that the two conditions were matched in this respect, the effectiveness of this intervention for other populations is unknown. Although generalizability to a truly random sample would be interesting, recent claims have also argued that understanding behavioral intervention effects may be most worthwhile in the subpopulations that would actually enroll in such interventions (Rosenkranz et al., 2019). The present research helps estimate the effect sizes of self-regulatory change for a population of individuals who would initiate participation in an intensive behavioral intervention.

The purpose of this research was not to identify the specific mechanisms responsible for improvements in self-regulation. By design, we utilized a highly multifaceted intervention to better characterize the extent to which self-regulation could improve through intensive training. Although this prevents definitive claims regarding the specific aspects of the intervention that were most potent, this investigation nevertheless reveals that self-regulation is highly malleable through training. Speculatively, it may be the multifaceted nature of the intervention itself that is key to achieving dramatic improvements in self-regulation. Given that numerous skills contribute to our ability to selfregulate, the most strategic approach may be to simultaneously address all the interconnected skills that make it possible for us to pursue and achieve our goals. Although the precise mechanisms underpinning the gains observed in this study remain speculative, the present findings demonstrate that one's self-regulatory capacity can be dramatically and endurably enhanced.

Acknowledgements

The authors thank Eddie Ellner for his role in delivering the intervention.

Declaration of conflicting interests

The author(s) declared no potential conflicts of interest with respect to the research, authorship, and/or publication of this article.

Funding

The author(s) disclosed receipt of the following financial support for the research, authorship, and/ or publication of this article: This research was supported by the John Templeton Foundation, Grant 52071.

ORCID iD

Alissa J Mrazek D https://orcid.org/0000-0003-3178 -1789

Notes

- The term *self-control* is sometimes defined as impulse control but is also used to convey a more general capacity to act in line with one's goals. Accordingly, we have chosen to use the term *self-regulation* to represent this more general capacity consisting of several skills and *impulse control* to represent one particular skill—the ability to resist temptations.
- These requirements were necessary for the functional magnetic resonance imaging conducted that is not pertinent to this report.

References

- Anguera JA, Boccanfuso J, Rintoul JL, et al. (2013) Video game training enhances cognitive control in older adults. *Nature* 501(7465): 97–101.
- Baer RA, Smith GT, Hopkins J, et al. (2006) Using self-report assessment methods to explore facets of mindfulness. *Assessment* 13(1): 27–45.
- Baumeister RF and Heatherton TF (1996) Selfregulation failure: An overview. *Psychological Inquiry* 7(1): 1–15.
- Baumeister RF and Tierney J (2011) *Willpower: Rediscovering the Greatest Human Strength.* Penguin Books.
- Baumeister RF, Vohs KD and Tice DM (2007) The strength model of self-control. *Current Directions in Psychological Science* 16(6): 351–355.
- Berkman ET, Kahn LE and Merchant JS (2014) Training-induced changes in inhibitory control network activity. *The Journal of Neuroscience* 34(1): 149–157.
- Brown KW and Ryan RM (2003) The benefits of being present: Mindfulness and its role in psychological well-being. *Journal of Personality and Social Psychology* 84(4): 822–848.
- Carver CS and Scheier MF (1982) Control theory: A useful conceptual framework for personality–social, clinical, and health psychology. *Psychological Bulletin* 92(1): 111–135.
- Carver CS and Scheier MF (1998) On the Self-Regulation of Behavior. Cambridge: Cambridge University Press.
- Cohen S, Kamarck T and Mermelstein R (1983) A global measure of perceived stress. *Journal of Health and Social Behavior* 24(4): 385–396.

- Davis HA, DiStefano C and Schutz PA (2008) Identifying patterns of appraising tests in firstyear college students: Implications for anxiety and emotion regulation during test taking. *Journal of Educational Psychology* 100(4): 942–960.
- De Houwer J, Thomas S and Baeyens F (2001) Associative learning of likes and dislikes: A review of 25 years of research on human evaluative conditioning. *Psychological Bulletin* 127(6): 853–869.
- De Ridder DT, Lensvelt-Mulders G, Finkenauer C, et al. (2012) Taking stock of self-control: A meta-analysis of how trait self-control relates to a wide range of behaviors. *Personality and Social Psychology Review* 16(1): 76–99.
- Diener E, Emmons RA, Larsen RJ, et al. (1985) The satisfaction with life scale. *Journal of Personality Assessment* 49(1): 71–75.
- Digman JM (1990) Personality structure: Emergence of the five-factor model. Annual Review of Psychology 41: 417–440.
- Dohle S and Hofmann W (2018) Chapter 9: Assessing self-control: The use and usefulness of the experience sampling method. In: de Ridder D, Adriaanse M and Fujita K (eds) The Routledge International Handbook of Self-Control in Health and Well-Being. New York: Routledge, pp. 100–109.
- Duckworth AL, Milkman KL and Laibson D (2018) Beyond willpower: Strategies for reducing failures of self-control. *Psychological Science in the Public Interest* 19(3): 102–129.
- Duckworth AL, Peterson C, Matthews MD, et al. (2007) Grit: Perseverance and passion for longterm goals. *Journal of Personality and Social Psychology* 92(6): 1087–1101.
- Friese M, Frankenbach J, Job V, et al. (2017) Does self-control training improve self-control? A meta-analysis. Perspectives on Psychological Science: A Journal of the Association for Psychological Science 12(6): 1077–1099.
- Galla BM and Duckworth AL (2015) More than resisting temptation: Beneficial habits mediate the relationship between self-control and positive life outcomes. *Journal of Personality and Social Psychology* 109(3): 508–525.
- Gallant SN (2016) Mindfulness meditation practice and executive functioning: Breaking down the benefit. *Consciousness and Cognition* 40: 116–130.

- Gollwitzer PM (1999) Implementation intentions: Strong effects of simple plans. American Psychologist 54(7): 493–503.
- Gosling SD, Rentfrow PJ and Swann WB (2003) A very brief measure of the Big-Five personality domains. *Journal of Research in Personality* 37(6): 504–528.
- Gross JJ and John OP (2003) Individual differences in two emotion regulation processes: Implications for affect, relationships, and well-being. *Journal* of Personality and Social Psychology 85(2): 348–362.
- Hampson SE, Edmonds GW, Barckley M, et al. (2016) A big five approach to self-regulation: Personality traits and health trajectories in the Hawaii longitudinal study of personality and health. *Psychology, Health & Medicine* 21(2): 152–162.
- Hofmann W, Adriaanse M, Vohs KD, et al. (2014) Dieting and the self-control of eating in everyday environments: An experience sampling study. *British Journal of Health Psychology* 19(3): 523–539.
- Hofmann W, Baumeister RF, Förster G, et al. (2012) Everyday temptations: An experience sampling study of desire, conflict, and self-control. *Journal of Personality and Social Psychology* 102(6): 1318–1335.
- Hong Y, Chiu C and Dweck CS (1995) Implicit theories of intelligence. In: Kernis MH (ed.) *Efficacy, Agency, and Self-Esteem.* Boston, MA: Springer, pp. 197–216.
- Job V, Dweck CS and Walton GM (2010) Ego depletion—Is it all in your head? Implicit theories about willpower affect self-regulation. *Psychological Science* 21(11): 1686–1693.
- Latham GP and Locke EA (1991) Self-regulation through goal setting. Organizational Behavior and Human Decision Processes 50(2): 212–247.
- Levey AB and Martin I (1975) Classical conditioning of human "evaluative" responses. *Behaviour Research and Therapy* 13(4): 221–226.
- McRae K, Ciesielski B and Gross JJ (2012) Unpacking cognitive reappraisal: Goals, tactics, and outcomes. *Emotion* 12(2): 250–255.
- Milyavskaya M, Inzlicht M, Hope N, et al. (2015) Saying "no" to temptation: Want-to motivation improves self-regulation by reducing temptation rather than by increasing self-control. *Journal of Personality and Social Psychology* 109(4): 677–693.

- Mooneyham BW, Mrazek MD, Mrazek AJ, et al. (2017) An integrated assessment of changes in brain structure and function of the insula resulting from an intensive mindfulness-based intervention. *Journal of Cognitive Enhancement* 1(3): 327–336.
- Mrazek AJ, Ihm ED, Molden DC, et al. (2018) Expanding minds: Growth mindsets of selfregulation and the influences on effort and perseverance. *Journal of Experimental Social Psychology* 79: 164–180.
- Mrazek AJ, Mrazek MD, Cherolini CM, et al. (2019) The future of mindfulness training is digital, and the future is now. *Current Opinion in Psychology* 28: 81–86.
- Mrazek MD, Mooneyham BW, Mrazek KL, et al. (2016) Pushing the limits: Cognitive, affective, and neural plasticity revealed by an intensive multifaceted intervention. *Frontiers in Human Neuroscience* 10: 117.
- Mrazek MD, Mrazek AJ and Mrazek KL (2017) Presence of Mind: A Practical Introduction to Mindfulness and Meditation. Empirical Wisdom.
- Mrazek MD, Phillips DT, Franklin MS, et al. (2013) Young and restless: Validation of the Mind-Wandering Questionnaire (MWQ) reveals disruptive impact of mind-wandering for youth. *Frontiers in Psychology* 4: 560.
- Oettingen G and Gollwitzer PM (2018) Health behavior change by self-regulation of goal pursuit: Mental contrasting with implementation intentions. In: de Ridder D, Adriaanse M and Fujita K (eds) *The Routledge International Handbook of Self-Control in Health and Well-Being*. New York: Routledge; Taylor & Francis, pp. 418–430.
- Rosenkranz MA, Dunne JD and Davidson RJ (2019) The next generation of mindfulness-based intervention research: What have we learned and where are we headed? *Current Opinion in Psychology* 28: 179–183.
- Rush CC, Becker SJ and Curry JF (2009) Personality factors and styles among college students who binge eat and drink. *Psychology of Addictive Behaviors* 23(1): 140–145.
- Shoda Y, Mischel W and Peake PK (1990) Predicting adolescent cognitive and self-regulatory competencies from preschool delay of gratification: Identifying diagnostic conditions. *Developmental Psychology* 26(6): 978–986.

- Tangney JP, Baumeister RF and Boone AL (2004) High self-control predicts good adjustment, less pathology, better grades, and interpersonal success. *Journal of Personality* 72(2): 271–324.
- Watson D, Clark LA and Tellegen A (1988) Development and validation of brief measures of positive and negative affect: The PANAS scales. *Journal of Personality and Social Psychology* 54(6): 1063–1070.
- Watts TW, Duncan GJ and Quan H (2018) Revisiting the Marshmallow test: A conceptual replication

investigating links between early delay of gratification and later outcomes. *Psychological Science* 29(7): 1159–1177.

- Wood W and Neal DT (2016) Healthy through habit: Interventions for initiating & maintaining health behavior change. *Behavioral Science & Policy* 2(1): 71–83.
- Zimmerman BJ (2000) Chapter 2—Attaining selfregulation: A social cognitive perspective. In: Boekaerts M, Pintrich PR and Zeidner M (eds) *Handbook of Self-Regulation*. New York: Academic Press, pp. 13–39.